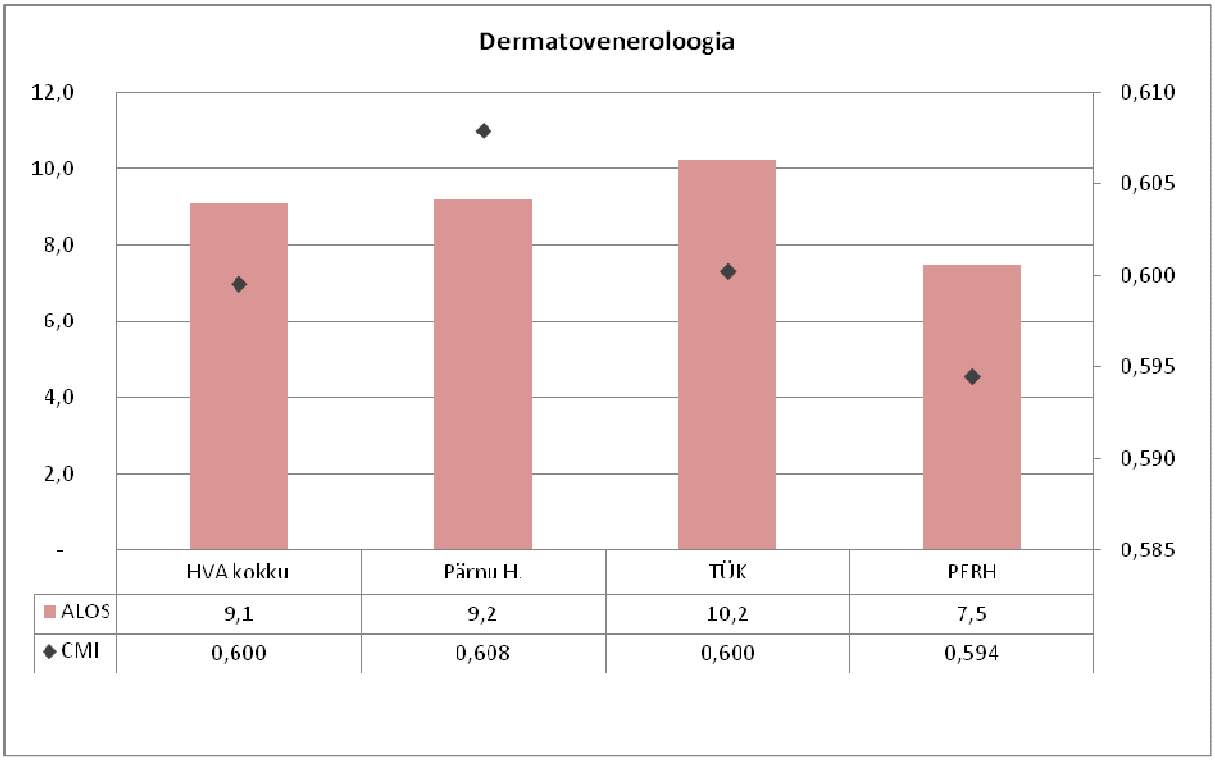
Dermatoveneroloogia
12,0
10,0
8,0
6,0
4,0
2,0
-
0,610
0,605
0,600
0,595
0,590
0,585
HVA kokku
Pärnu H.
TÜK
PERH
ALOS
9,1
9,2
10,2
7,5
CMI
0,600
0,608
0,600
0,594

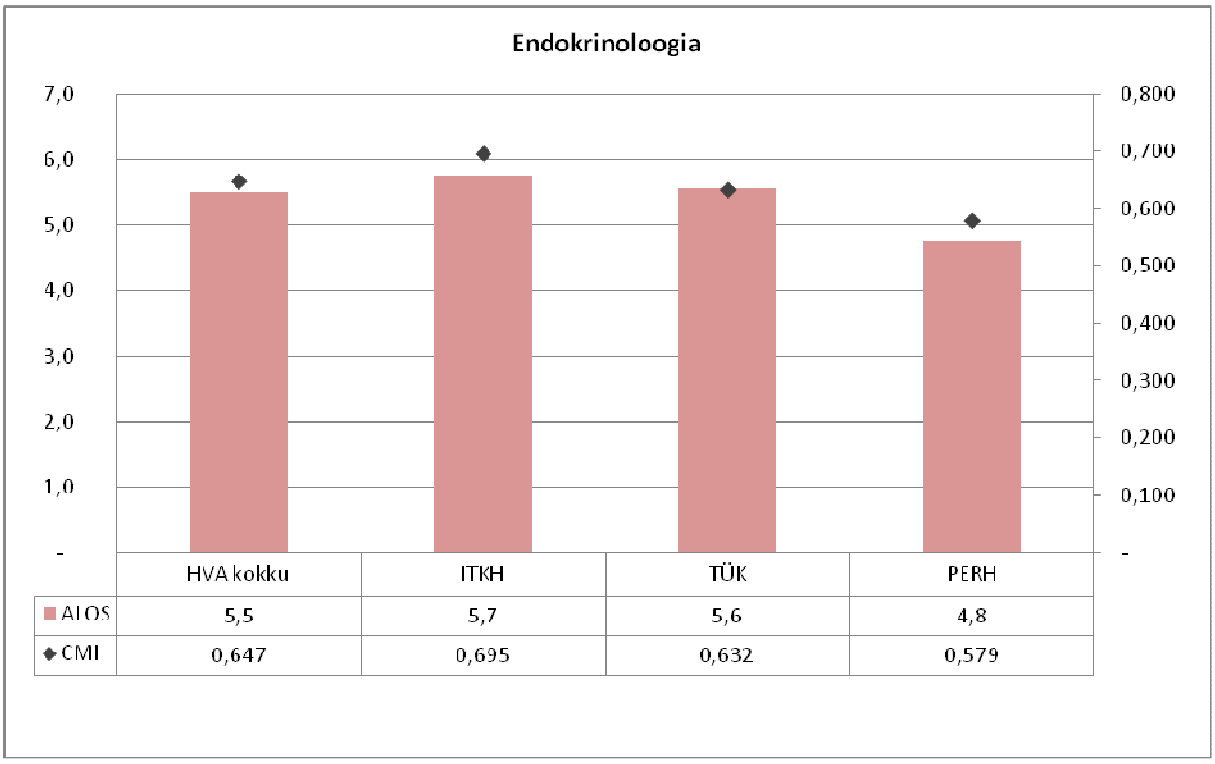
Endokrinoloogia
7,0
6,0
5,0
4,0
3,0
2,0
1,0
-
0,800
0,700
0,600
0,500
0,400
0,300
0,200
0,100
-
HVA kokku
ITKH
TÜK
PERH
ALOS
5,5
5,7
5,6
4,8
CMI
0,647
0,695
0,632
0,579

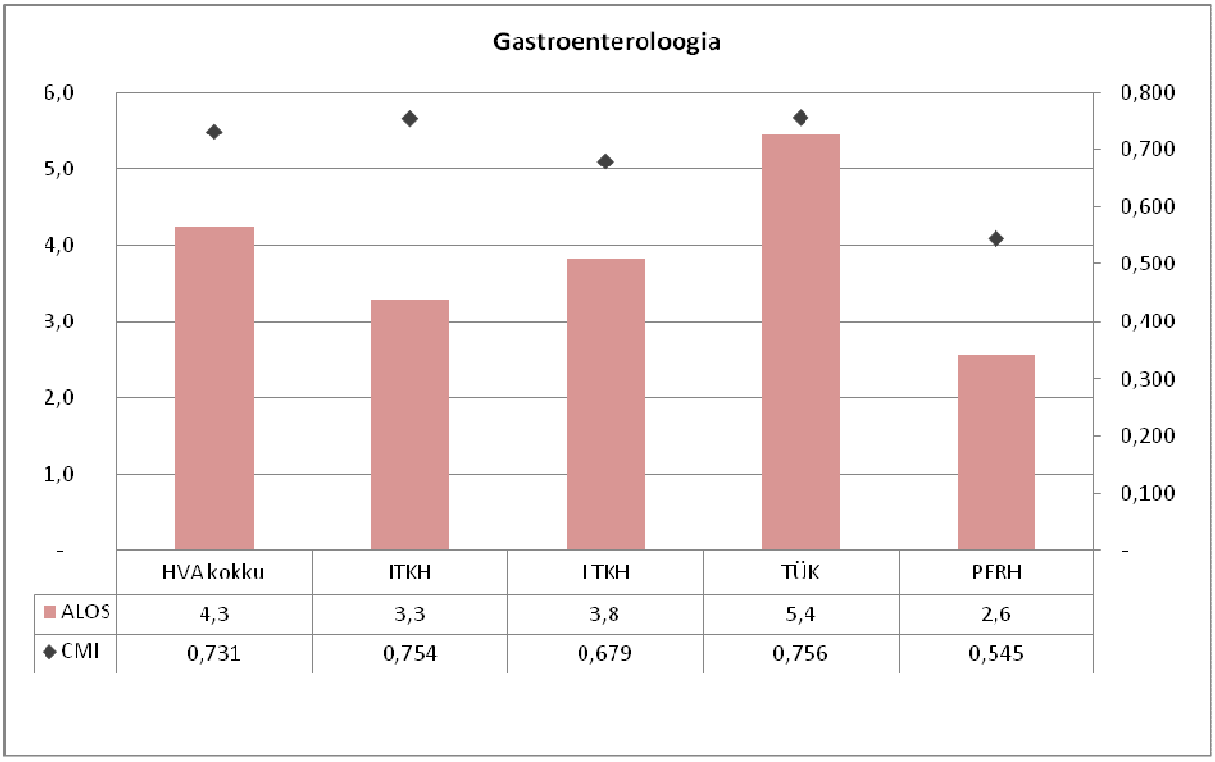
Gastroenteroloogia
6,0
5,0
4,0
3,0
2,0
1,0
-
0,800
0,700
0,600
0,500
0,400
0,300
0,200
0,100
-
HVA kokku
ITKH
ITKH
TÜK
PERH
ALOS
4,3
3,3
3,8
5,4
2,6
CMI
0,731
0,754
0,679
0,756
0,545

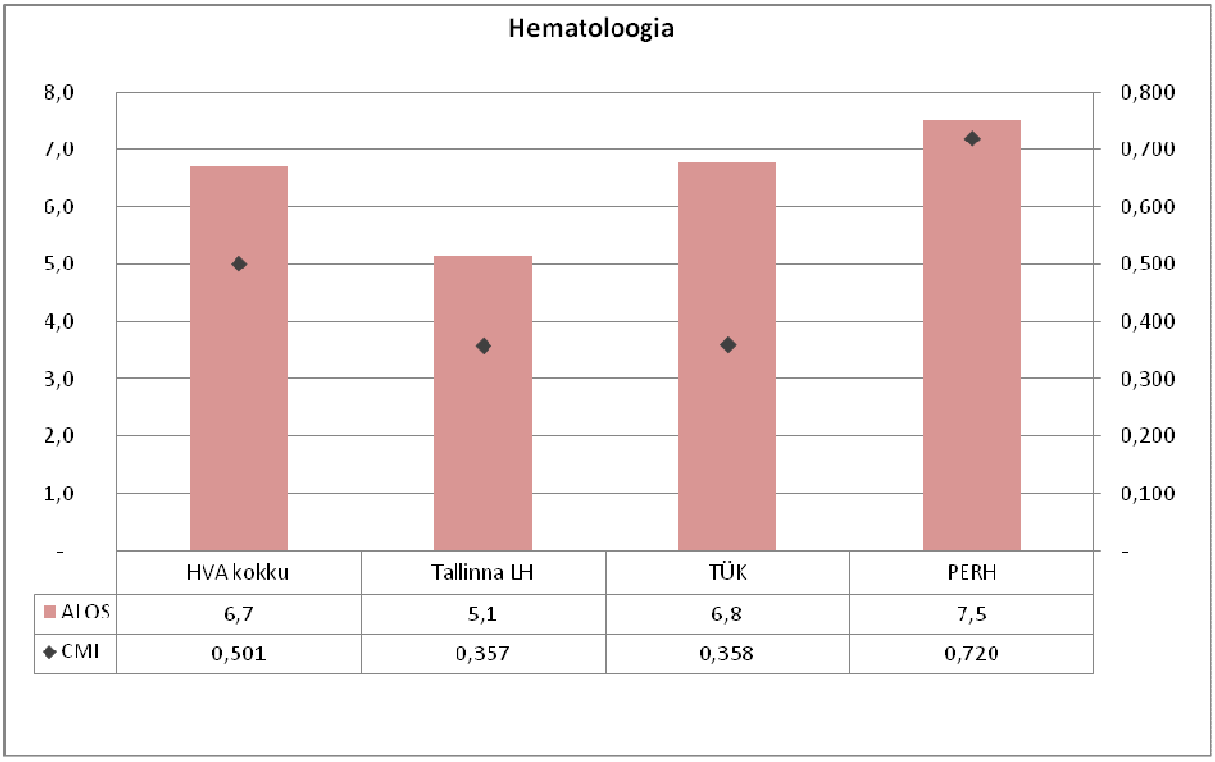
Hematoloogia
8,0
7,0
6,0
5,0
4,0
3,0
2,0
1,0
-
0,800
0,700
0,600
0,500
0,400
0,300
0,200
0,100
-
HVA kokku
Tallinna LH
TÜK
PERH
ALOS
6,7
5,1
6,8
7,5
CMI
0,501
0,357
0,358
0,720

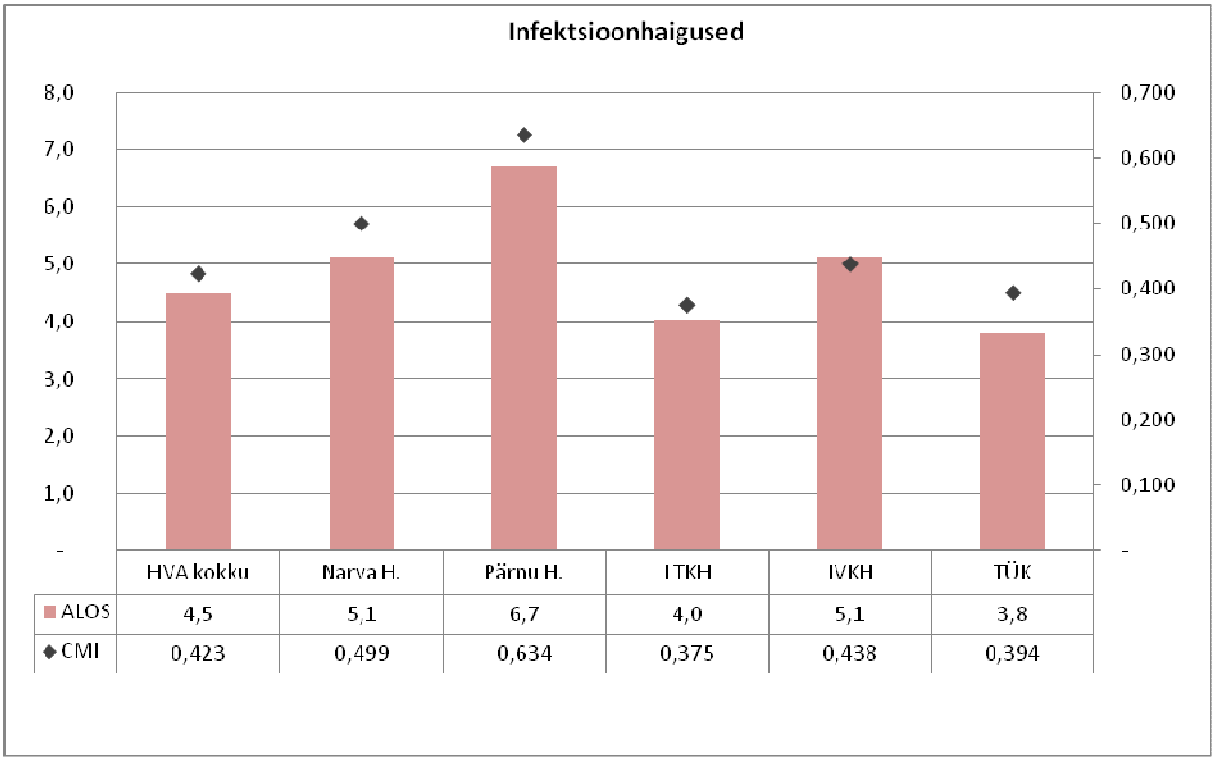

	HVA kokku	Narva H.	Pärnu H.	ITKH	IVKH	TÜK
ALOS	4,5	5,1	6,7	4,0	5,1	3,8
CMI	0,423	0,499	0,634	0,375	0,438	0,394

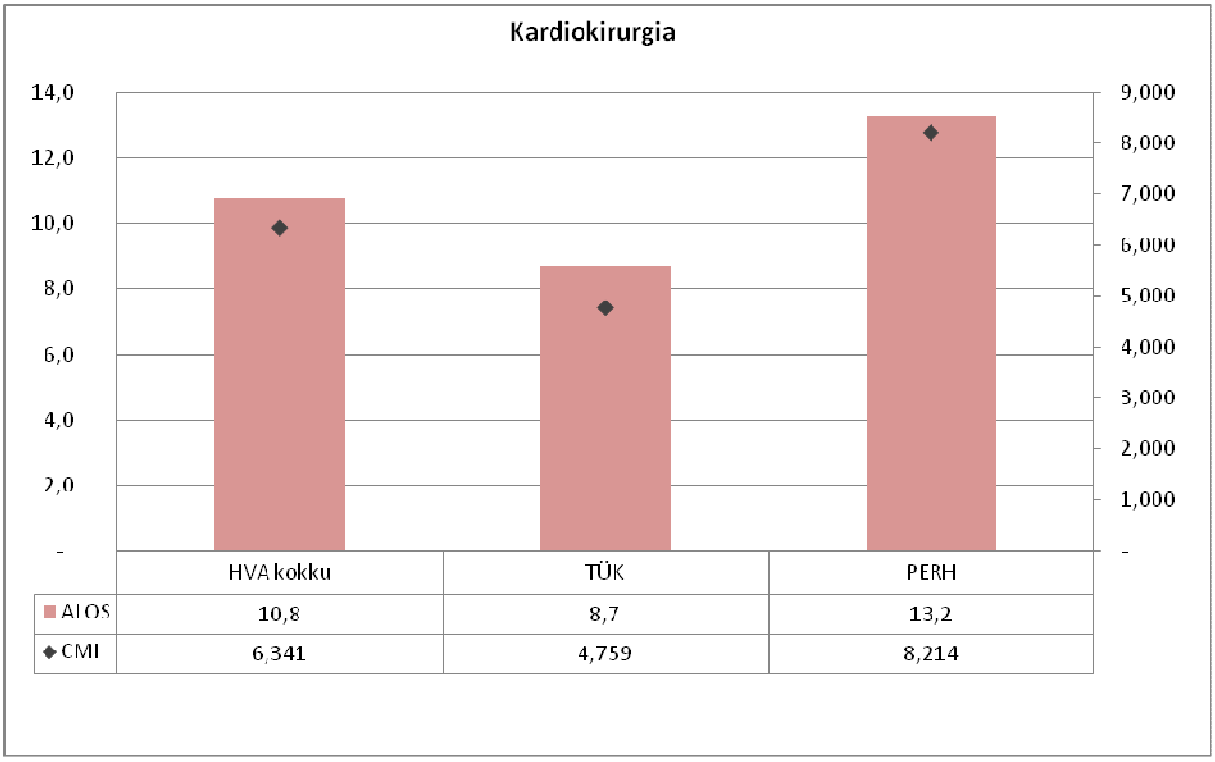

	HVA kokku	TÜK	PERH
ALOS	10,8	8,7	13,2
CMI	6,341	4,759	8,214

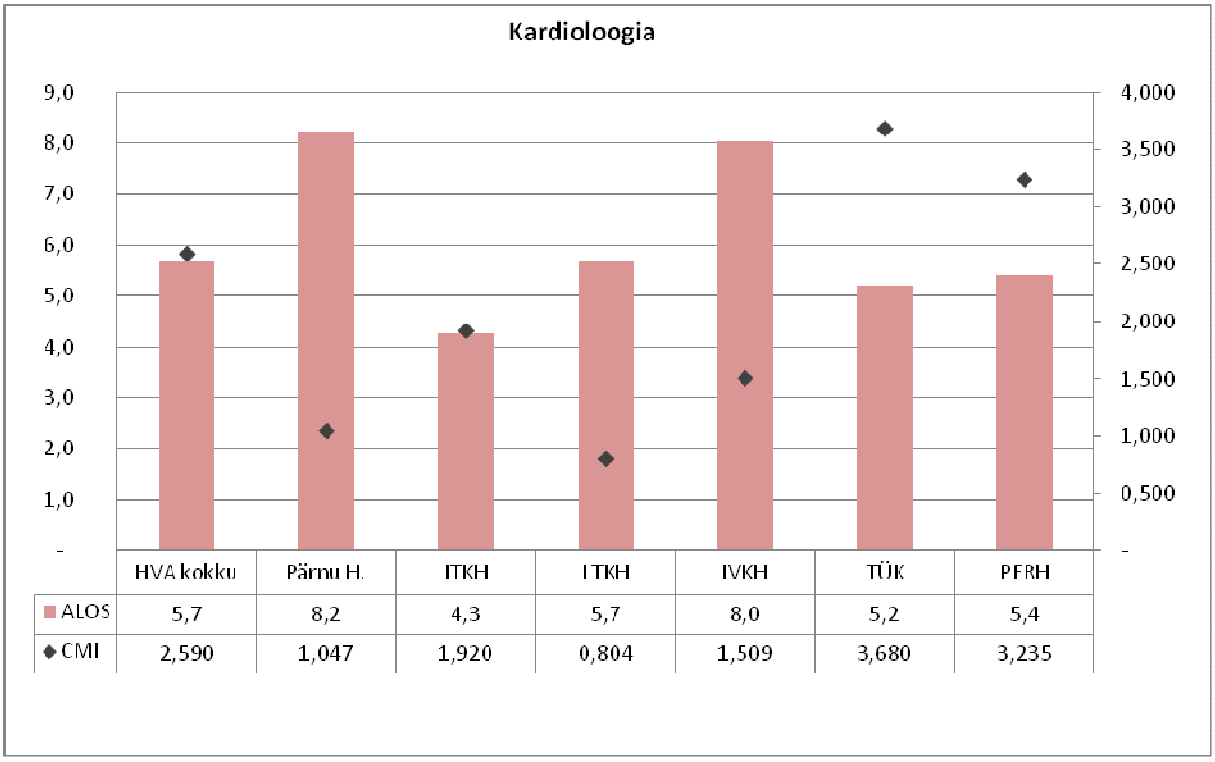

	HVA kokku	Pärnu H.	ITKH	ITKH	IVKH	TÜK	PERH
ALOS	5,7	8,2	4,3	5,7	8,0	5,2	5,4
CMI	2,590	1,047	1,920	0,804	1,509	3,680	3,235

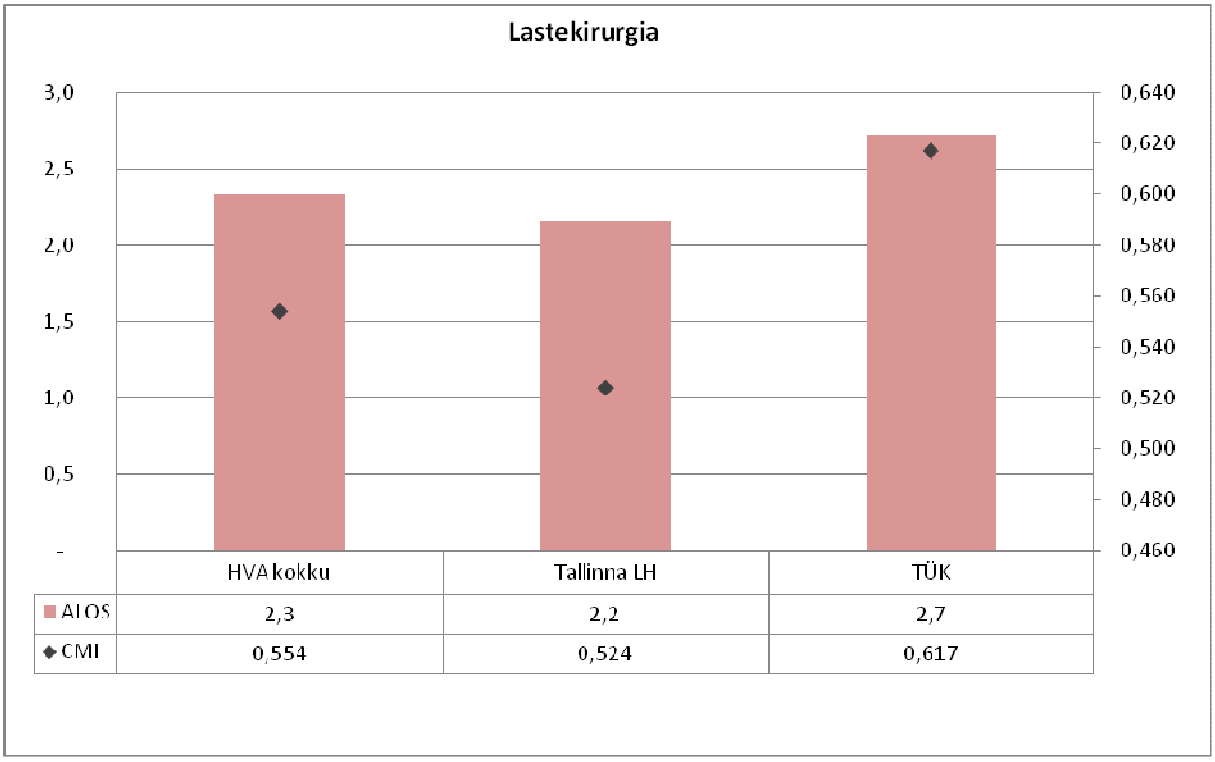

	HVA kokku	Tallinna LH	TÜK
ALOS	2,3	2,2	2,7
CMI	0,554	0,524	0,617

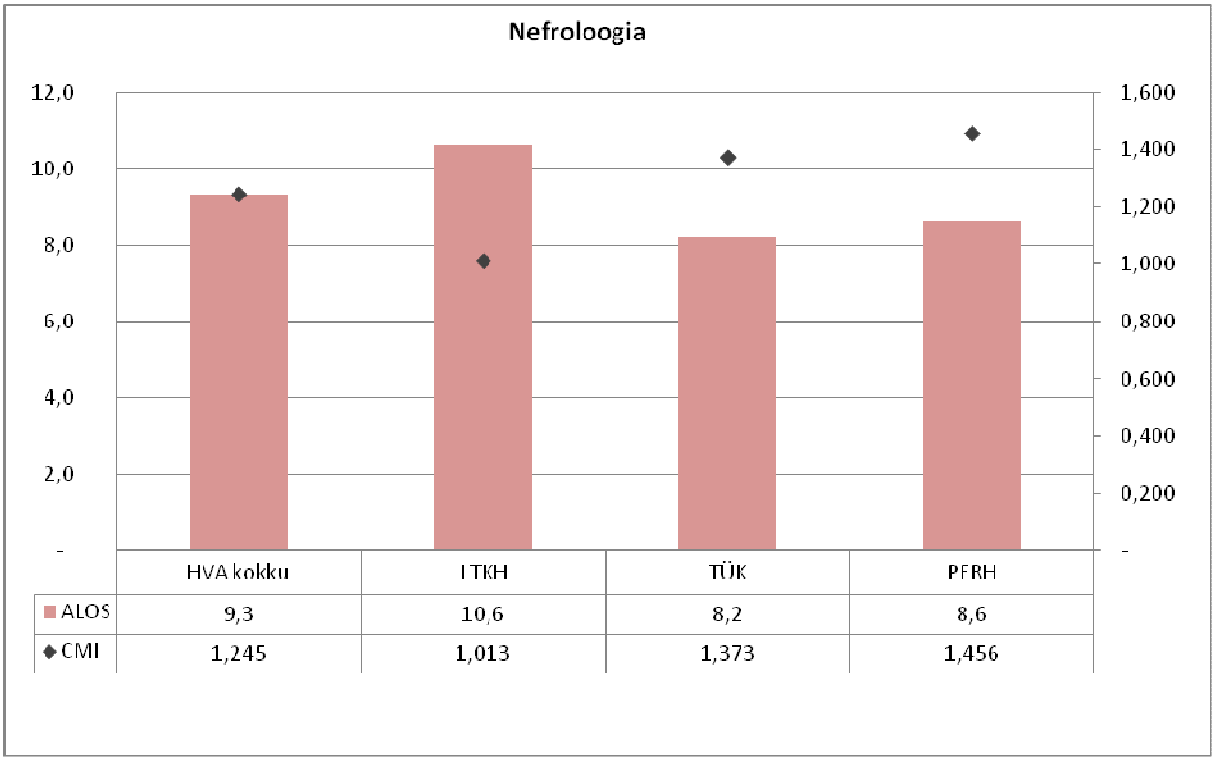
Nefroloogia
12,0
10,0
8,0
6,0
4,0
2,0
-
1,600
1,400
1,200
1,000
0,800
0,600
0,400
0,200
-
HVA kokku
ITKH
TÜK
PERH
ALOS
9,3
10,6
8,2
8,6
CMI
1,245
1,013
1,373
1,456

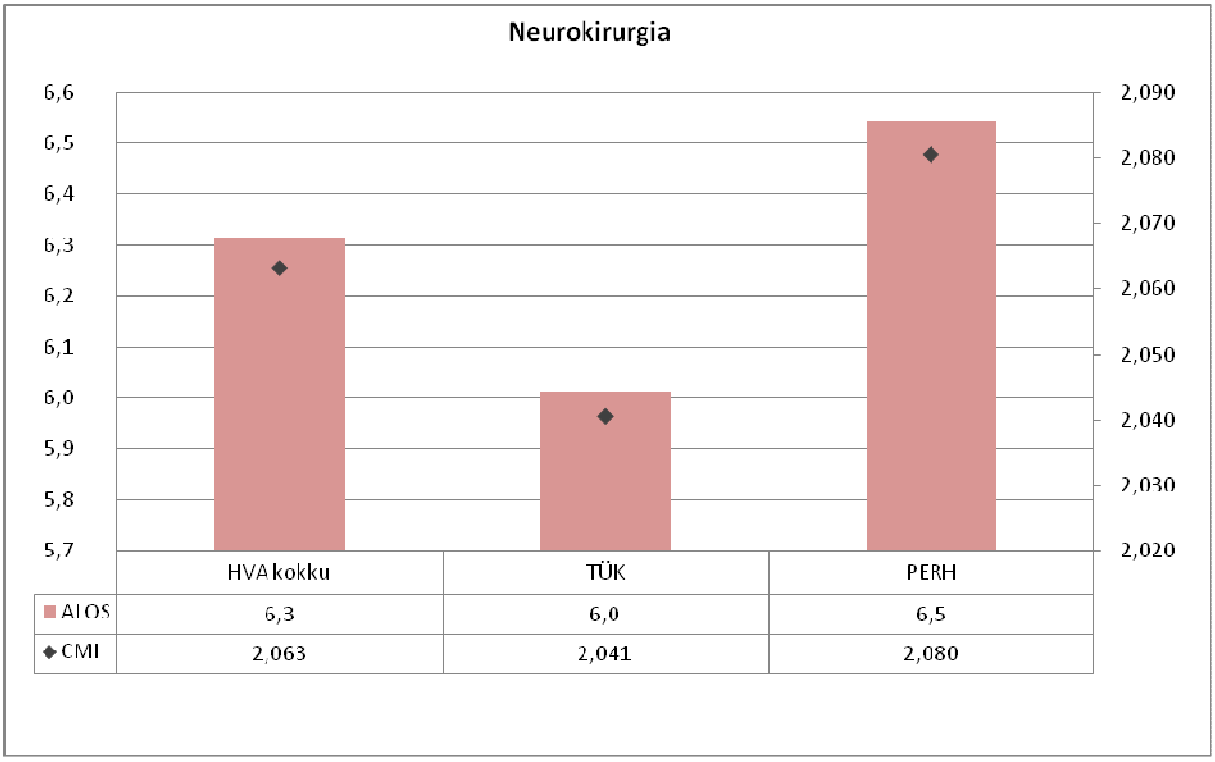
Neurokirurgia
6,6
6,5
6,4
6,3
6,2
6,1
6,0
5,9
5,8
5,7
2,090
2,080
2,070
2,060
2,050
2,040
2,030
2,020
HVA kokku
TÜK
PERH
ALOS
6,3
6,0
6,5
CMI
2,063
2,041
2,080

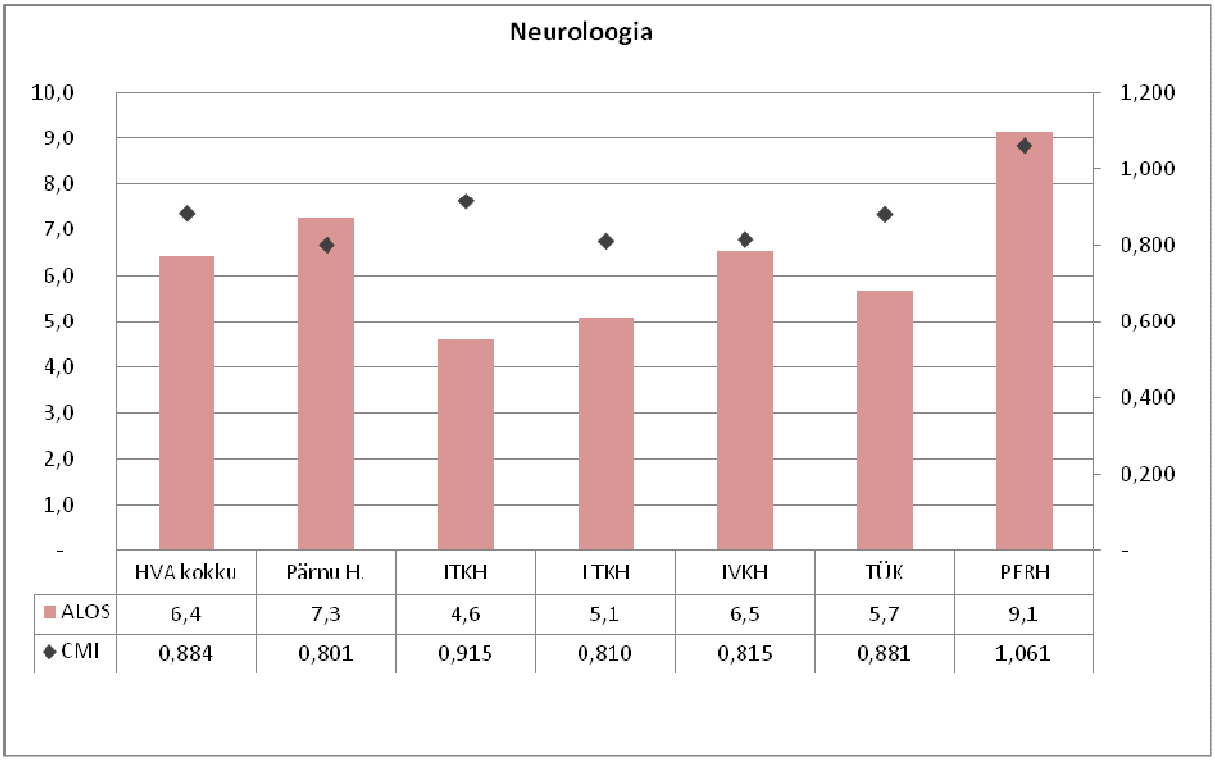

	HVA kokku	Pärnu H.	ITKH	ITKH	IVKH	TÜK	PERH
ALOS	6,4	7,3	4,6	5,1	6,5	5,7	9,1
CMI	0,884	0,801	0,915	0,810	0,815	0,881	1,061

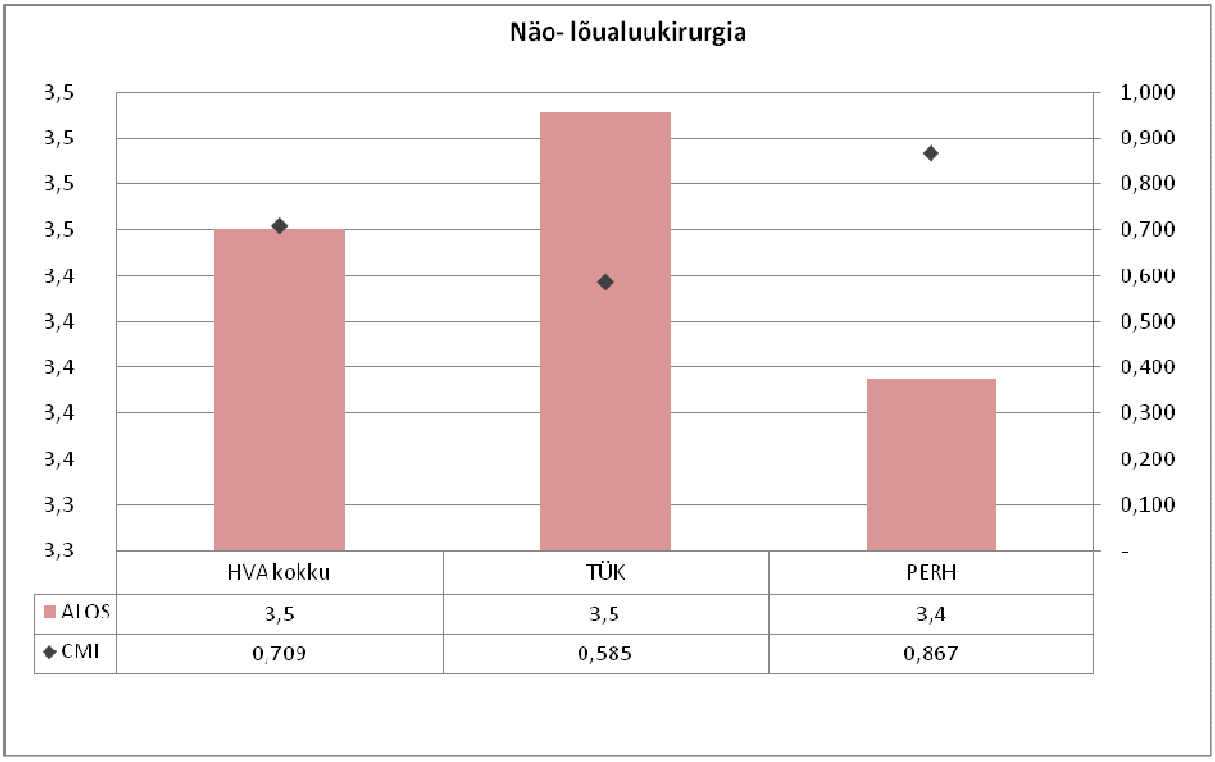

	HVA kokku	TÜK	PERH
ALOS	3,5	3,5	3,4
CMI	0,709	0,585	0,867

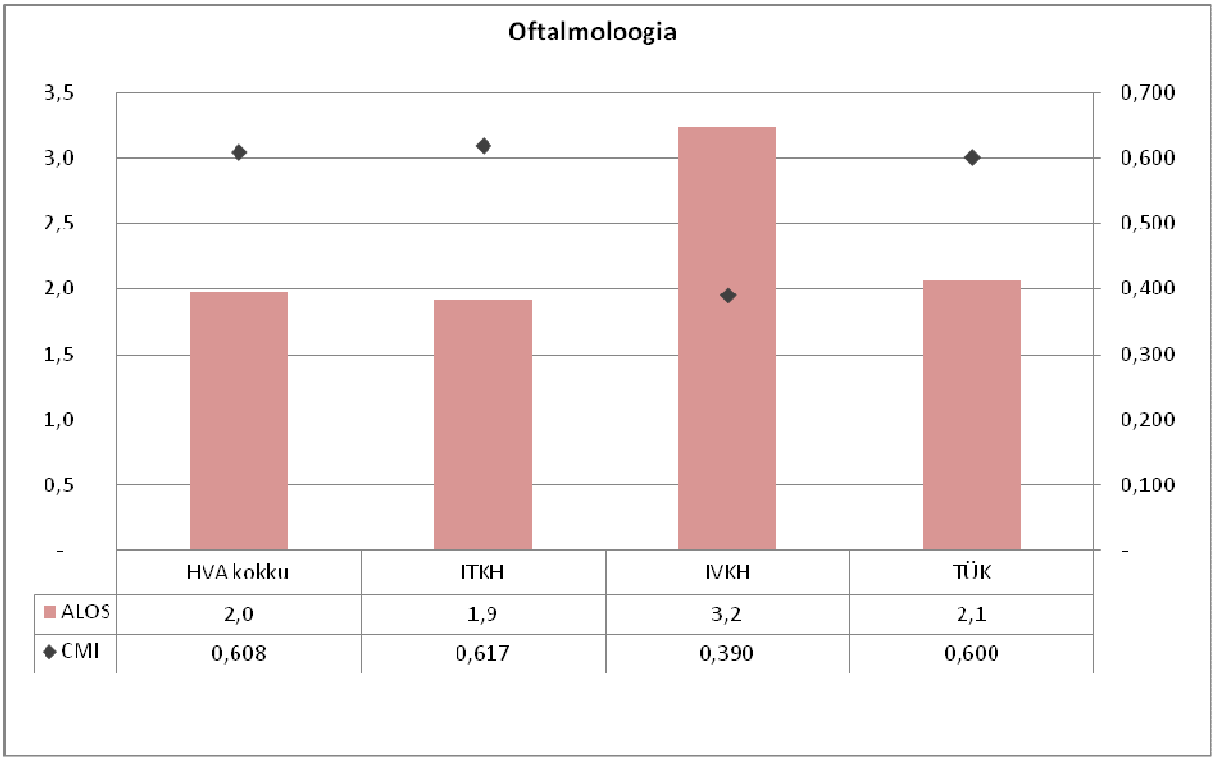

	HVA kokku	ITKH	IVKH	TÜK
ALOS	2,0	1,9	3,2	2,1
CMI	0,608	0,617	0,390	0,600

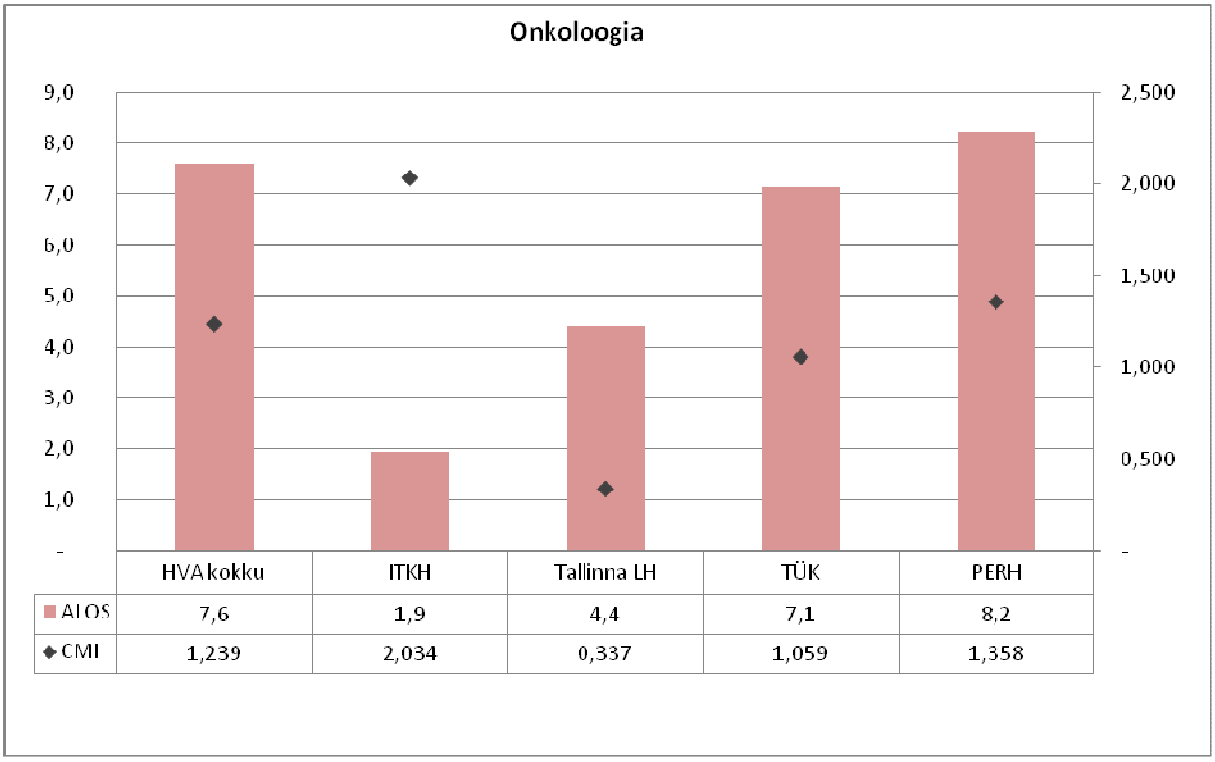

	HVA kokku	ITKH	Tallinna LH	TÜK	PERH
ALOS	7,6	1,9	4,4	7,1	8,2
CMI	1,239	2,034	0,337	1,059	1,358

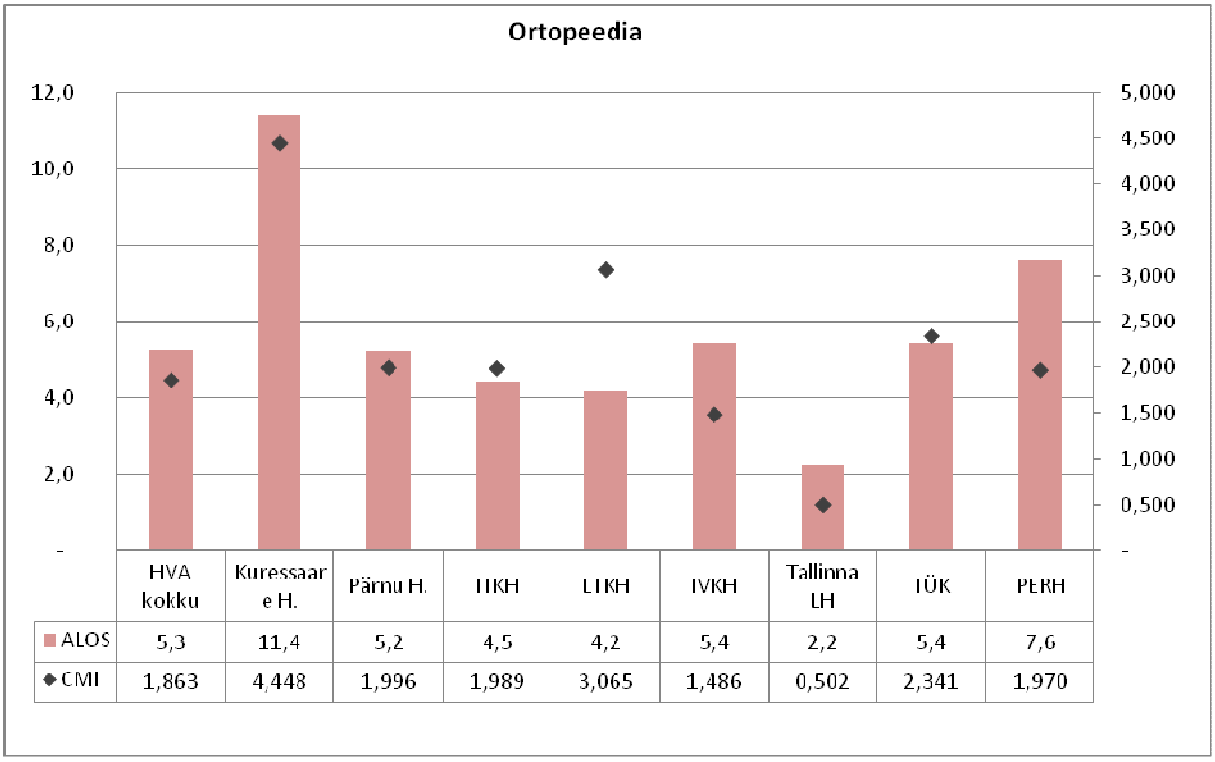

	HVA kokku	Kuressaare H.	Pärnu H.	ITKH	LTKH	IVKH	Tallinna LH	TÜK	PERH
ALOS	5,3	11,4	5,2	4,5	4,2	5,4	2,2	5,4	7,6
CMI	1,863	4,448	1,996	1,989	3,065	1,486	0,502	2,341	1,970

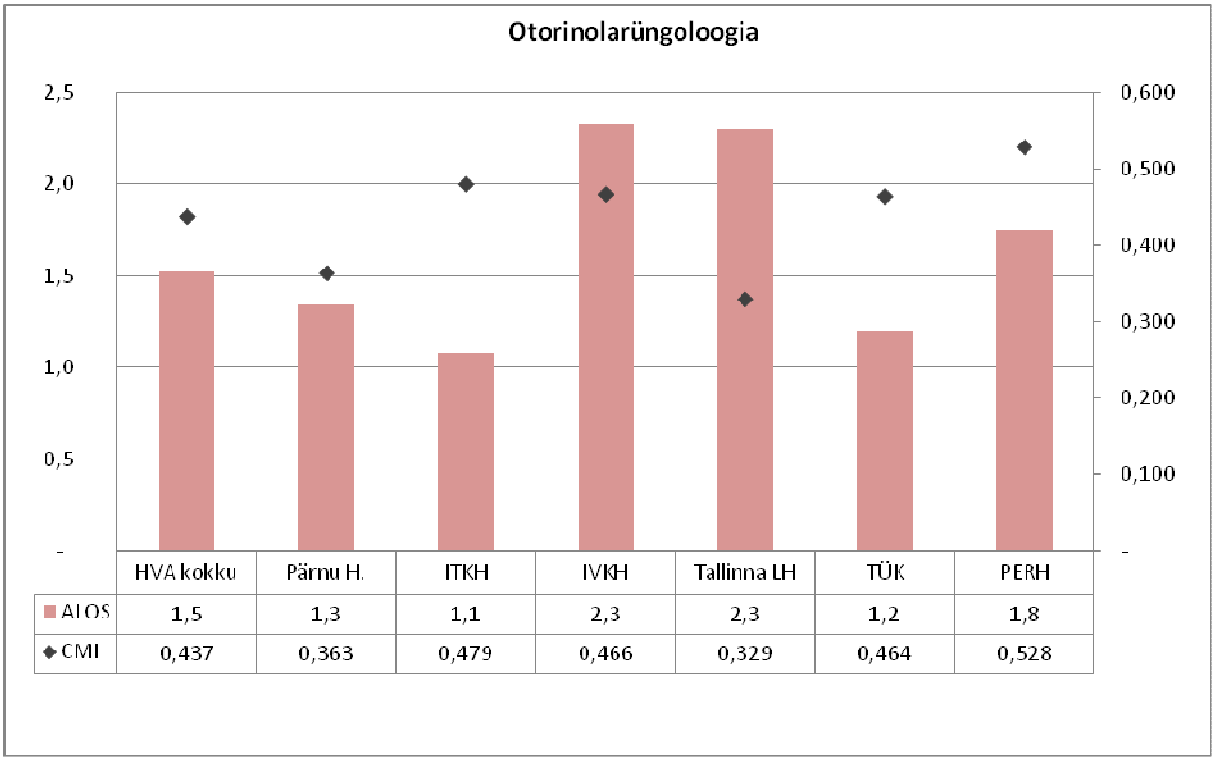

	HVA kokku	Pärnu H.	ITKH	IVKH	Tallinna LH	TÜK	PERH
ALOS	1,5	1,3	1,1	2,3	2,3	1,2	1,8
CMI	0,437	0,363	0,479	0,466	0,329	0,464	0,528

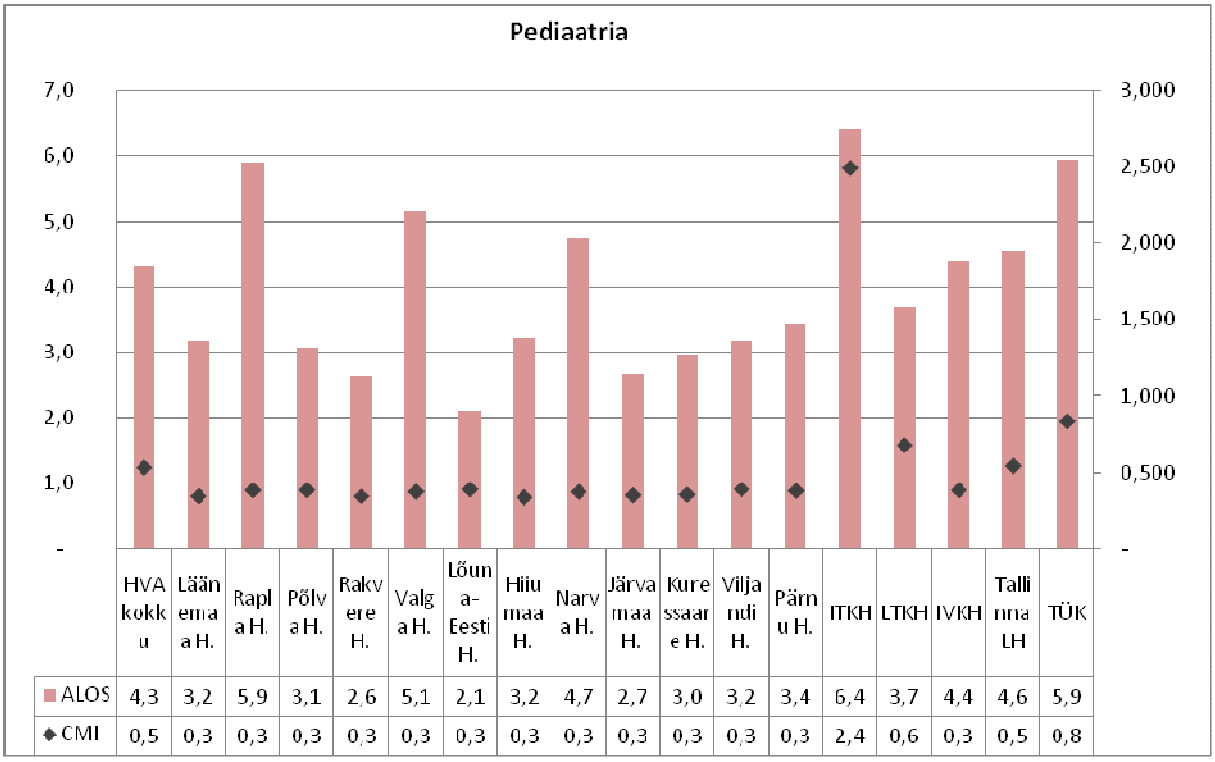

	HVA kokku	Lääne maa H.	Rapla H.	Põlva H.	Rakvere H.	Valga H.	Lõuna-Eesti H.	Hiiumaa H.	Narva H.	Järvamaa H.	Kuressaare H.	Viljandi H.	Pärnu H.	ITKH	LTKH	IVKH	Tallinna LH	TÜK
ALOS	4,3	3,2	5,9	3,1	2,6	5,1	2,1	3,2	4,7	2,7	3,0	3,2	3,4	6,4	3,7	4,4	4,6	5,9
CMI	0,5	0,3	0,3	0,3	0,3	0,3	0,3	0,3	0,3	0,3	0,3	0,3	0,3	2,4	0,6	0,3	0,5	0,8

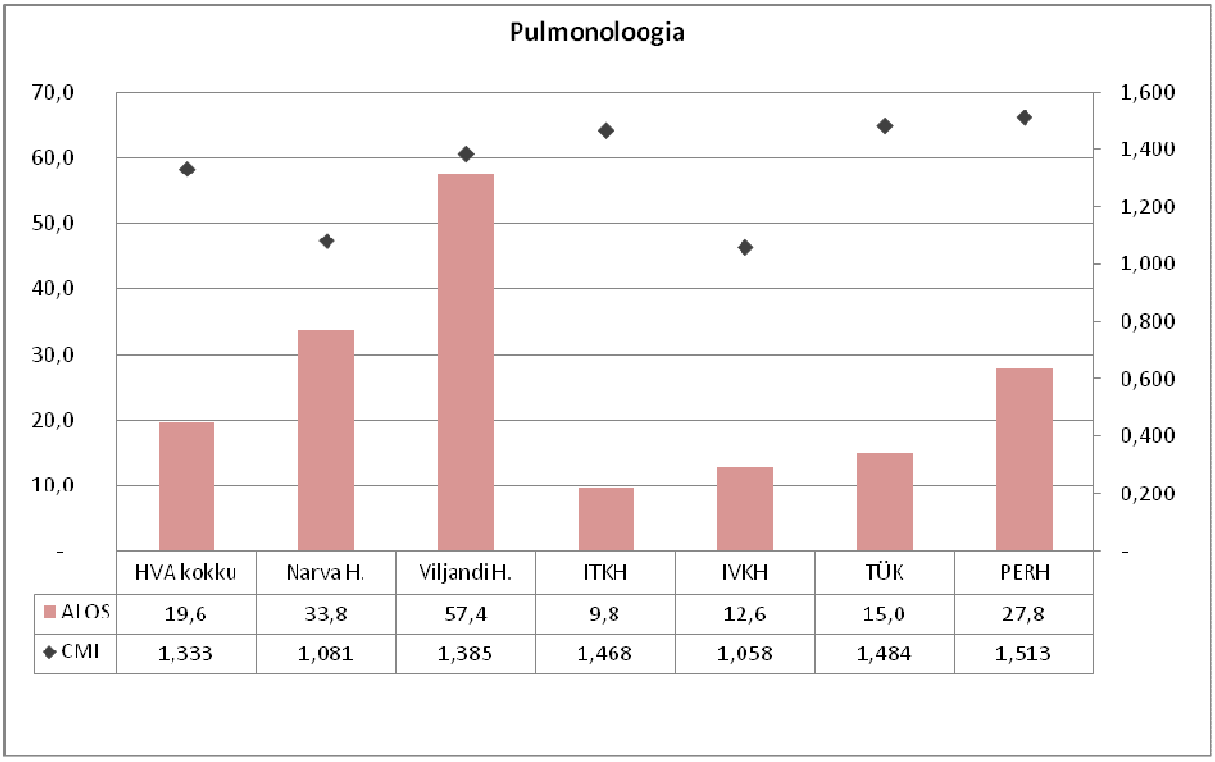

	HVA kokku	Narva H.	Viljandi H.	ITKH	IVKH	TÜK	PERH
ALOS	19,6	33,8	57,4	9,8	12,6	15,0	27,8
CMI	1,333	1,081	1,385	1,468	1,058	1,484	1,513

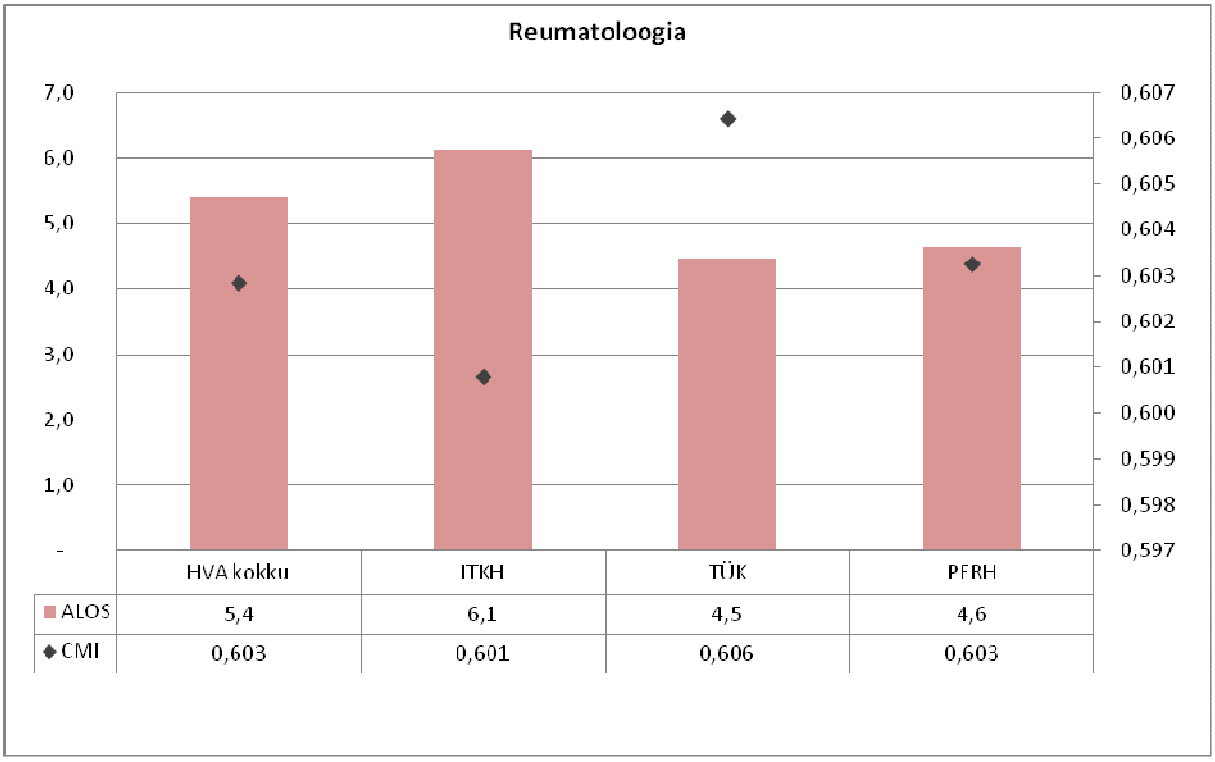
Reumatoloogia
7,0
6,0
5,0
4,0
3,0
2,0
1,0
-
0,607
0,606
0,605
0,604
0,603
0,602
0,601
0,600
0,599
0,598
0,597
HVA kokku
ITKH
TÜK
PERH
ALOS
5,4
6,1
4,5
4,6
CMI
0,603
0,601
0,606
0,603

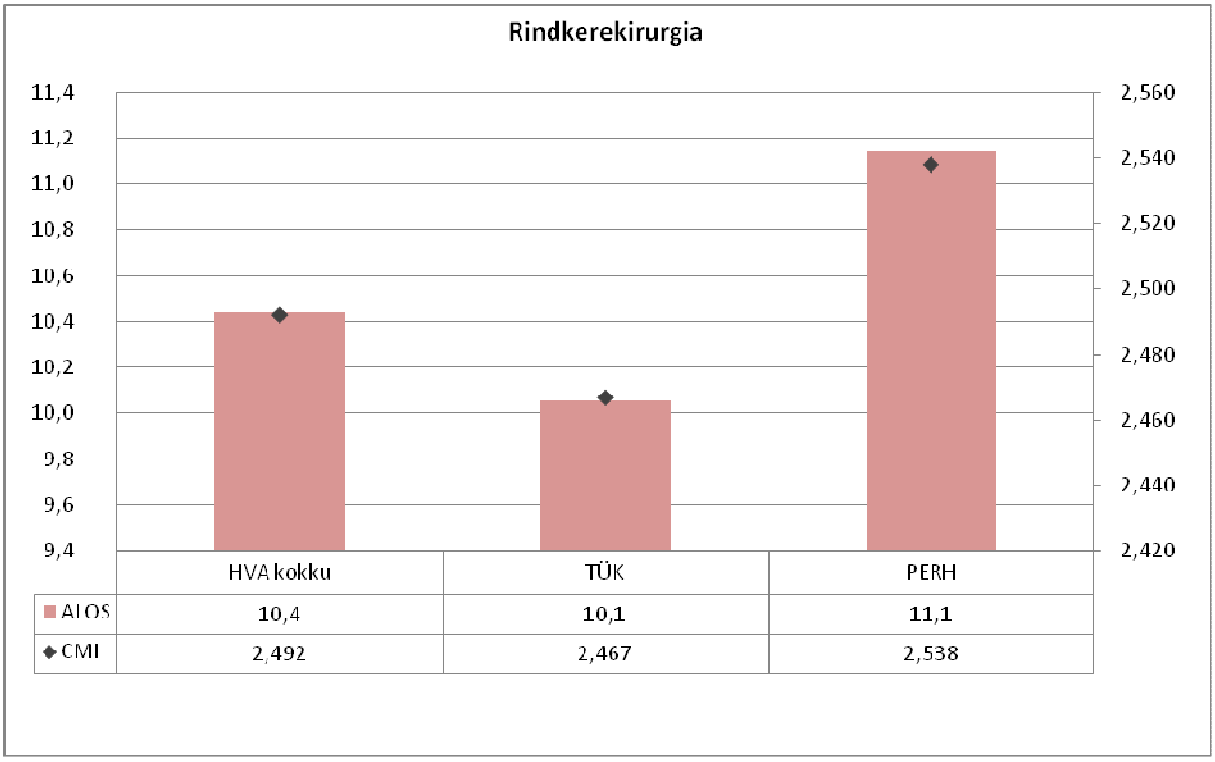
Rindkerekirurgia
11,4
11,2
11,0
10,8
10,6
10,4
10,2
10,0
9,8
9,6
9,4
2,560
2,540
2,520
2,500
2,480
2,460
2,440
2,420
HVA kokku
TÜK
PERH
ALOS
10,4
10,1
11,1
CMI
2,492
2,467
2,538

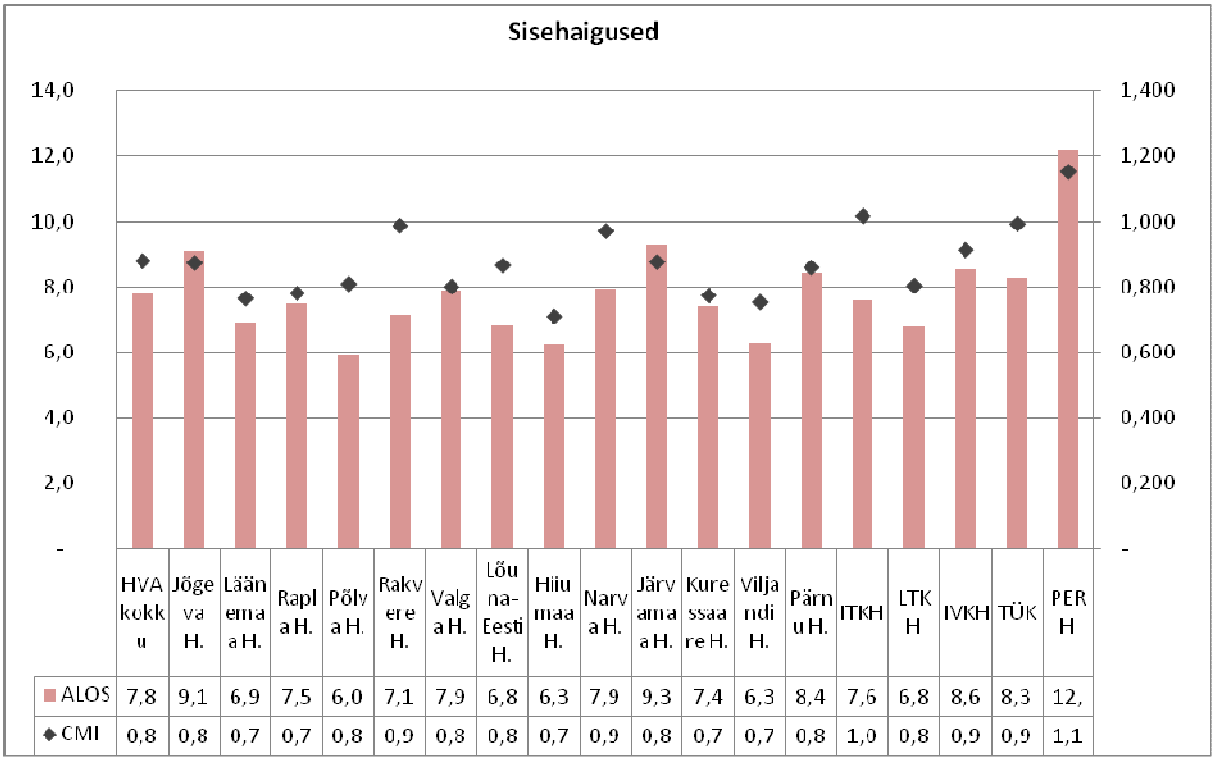

	HVA kokku	Jõgeva H.	Lääneema H.	Rapla H.	Põlva H.	Rakvere H.	Valga H.	Lõuna-Eesti H.	Hiiumaa H.	Narva H.	Järvamaa H.	Kuressaare H.	Viljandi H.	Pärnu H.	ITKH	LTKH	IVKH	TÜK	PERH
ALOS	7,8	9,1	6,9	7,5	6,0	7,1	7,9	6,8	6,3	7,9	9,3	7,4	6,3	8,4	7,6	6,8	8,6	8,3	12,
CMI	0,8	0,8	0,7	0,7	0,8	0,9	0,8	0,8	0,7	0,9	0,8	0,7	0,7	0,8	1,0	0,8	0,9	0,9	1,1

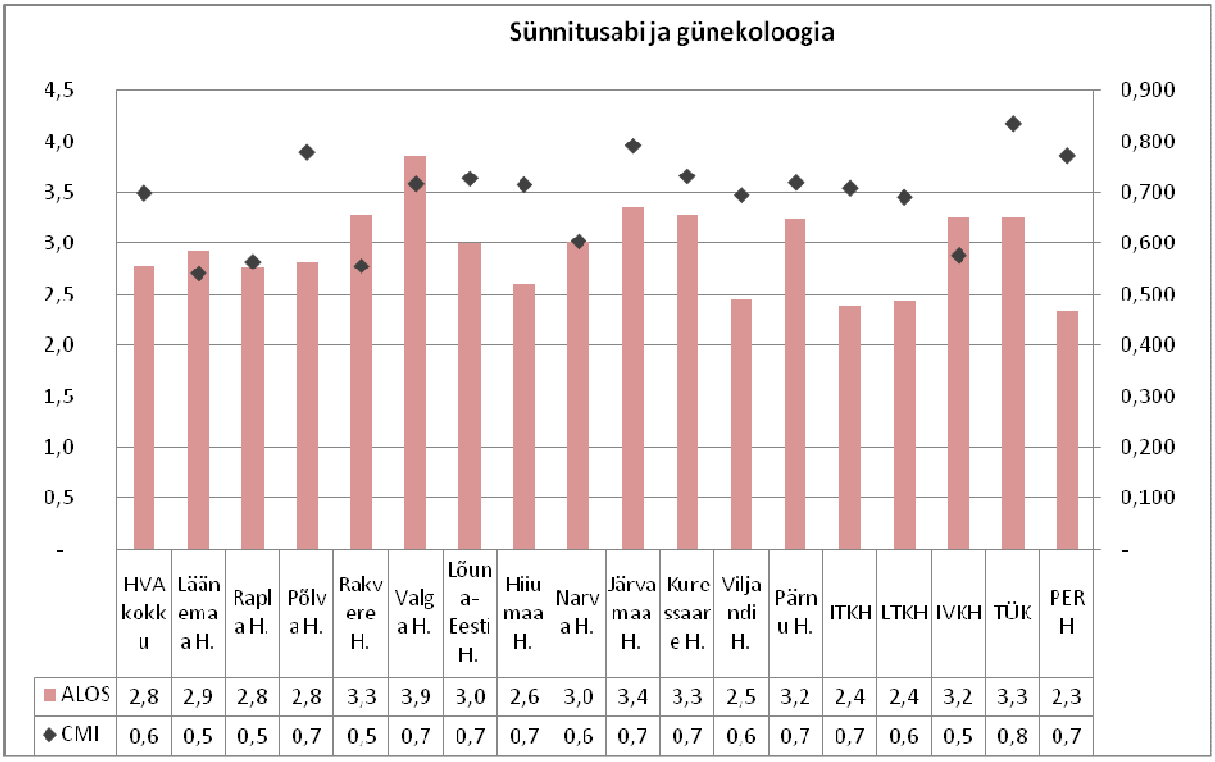

	HVA kokku	Lääneema H.	Rapla H.	Põlva H.	Rakvere H.	Valga H.	Lõuna-Eesti H.	Hiiumaa H.	Narva H.	Järvamaa H.	Kuressaare H.	Viljandi H.	Pärnu H.	ITKH	LTKH	IVKH	TÜK	PERH
ALOS	2,8	2,9	2,8	2,8	3,3	3,9	3,0	2,6	3,0	3,4	3,3	2,5	3,2	2,4	2,4	3,2	3,3	2,3
CMI	0,6	0,5	0,5	0,7	0,5	0,7	0,7	0,7	0,6	0,7	0,7	0,6	0,7	0,7	0,6	0,5	0,8	0,7

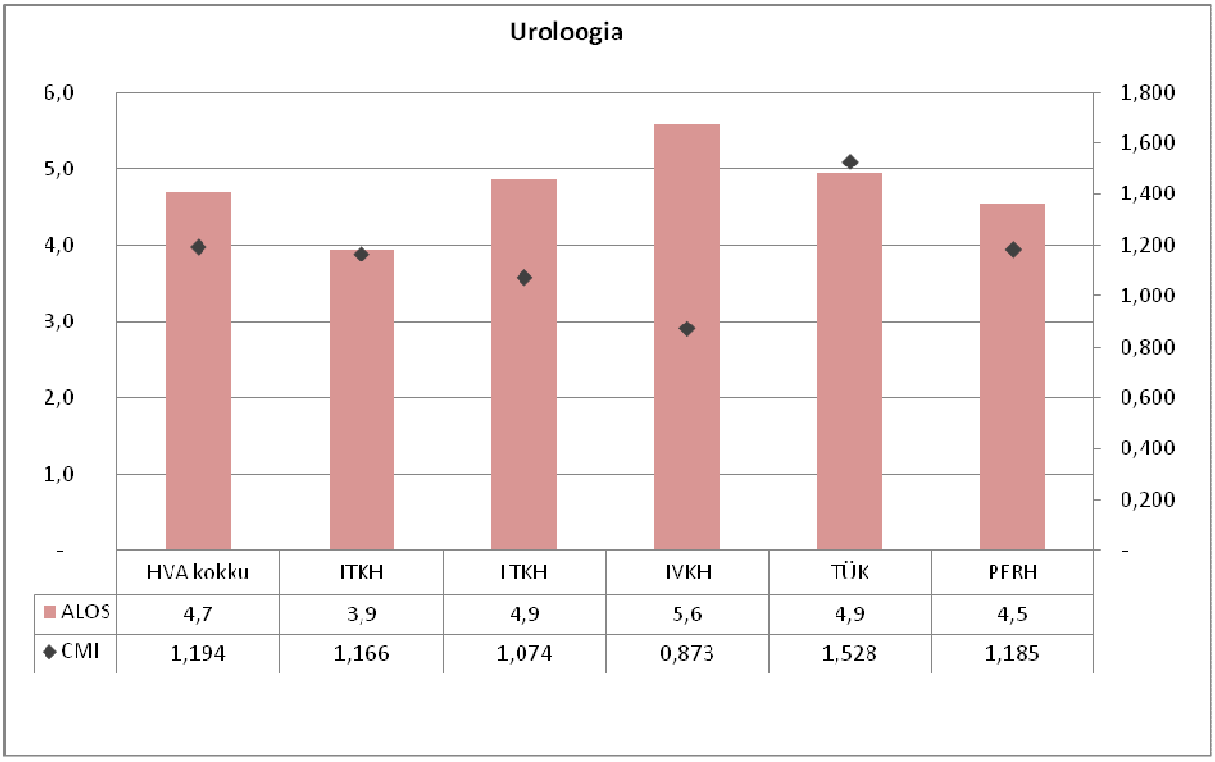

	HVA kokku	ITKH	ITKH	IVKH	TÜK	PERH
ALOS	4,7	3,9	4,9	5,6	4,9	4,5
CMI	1,194	1,166	1,074	0,873	1,528	1,185

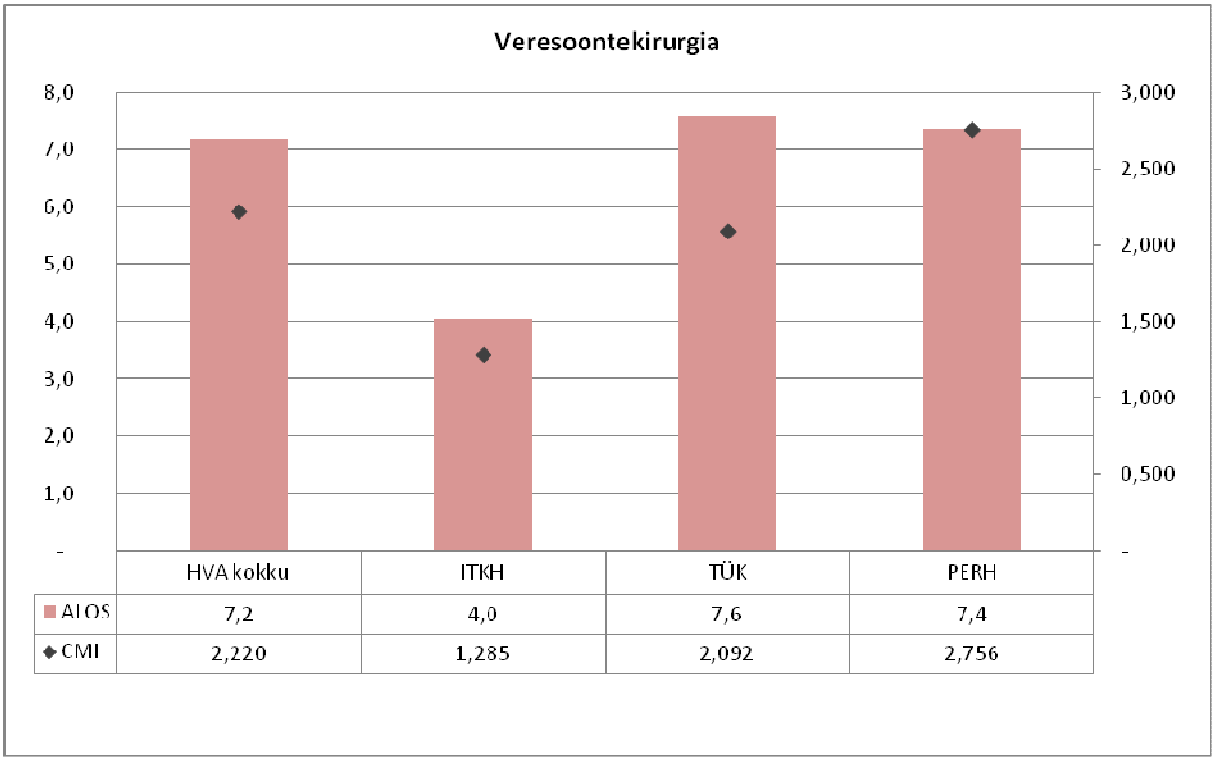

	HVA kokku	ITKH	TÜK	PERH
ALOS	7,2	4,0	7,6	7,4
CMI	2,220	1,285	2,092	2,756

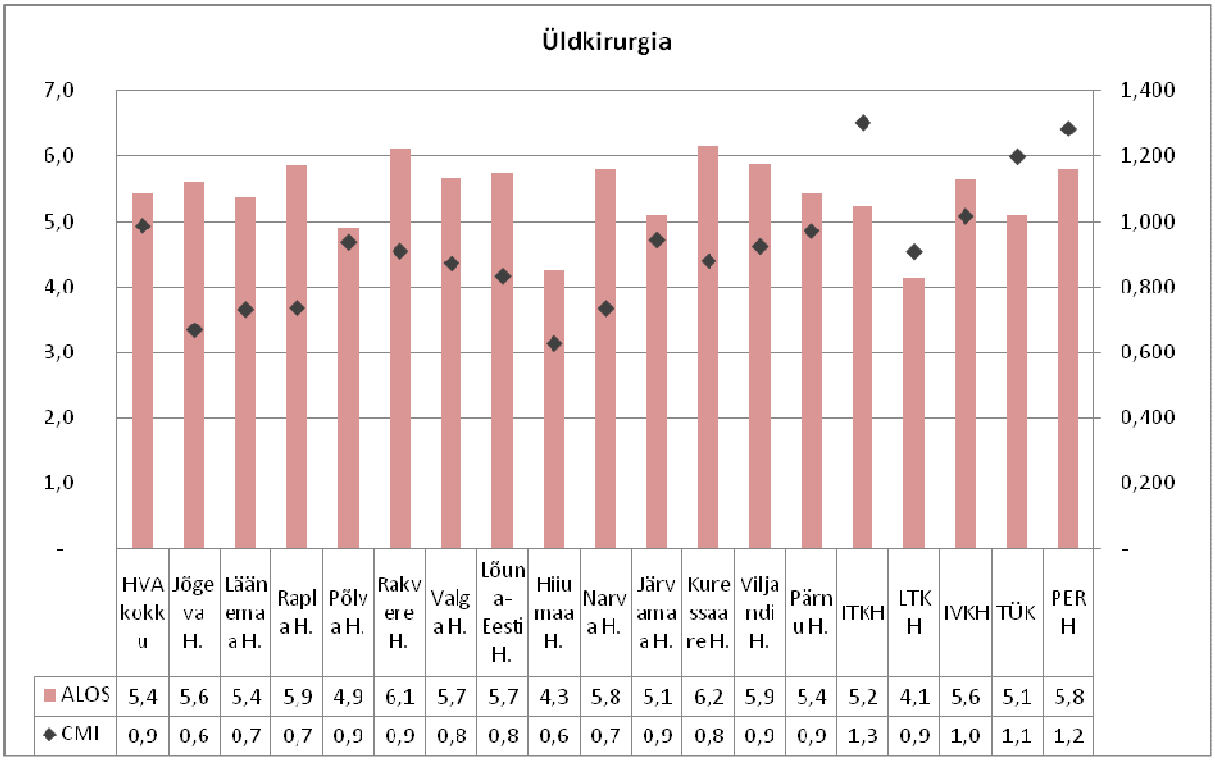

	HVA kokku	Jõgeva H.	Lääneme a H.	Rapla H.	Põlva H.	Rakvere H.	Valga H.	Lõuna-Eesti H.	Hiiumaa H.	Narva H.	Järvamaa H.	Kuressaare H.	Viljandi H.	Pärnu H.	ITKH	LTKH	IVKH	TÜK	PERH
ALOS	5,4	5,6	5,4	5,9	4,9	6,1	5,7	5,7	4,3	5,8	5,1	6,2	5,9	5,4	5,2	4,1	5,6	5,1	5,8
CMI	0,9	0,6	0,7	0,7	0,9	0,9	0,8	0,8	0,6	0,7	0,9	0,8	0,9	0,9	1,3	0,9	1,0	1,1	1,2